Instruction for video submission process

This guide will explain how to record your videos and how to submit them for the event through the Martial. Events online registration platform.













Record your videos

- Record one (1) video for each poomsae to be performed
- Record videos according to regulations within the information package
- Setup your own YouTube channel Instructions how to create a channel and upload your video:

Step 1:

https://support.google.com/youtube/answer/161805?hl=en&ref_topic=9267674

Step 2:

https://support.google.com/youtube/answer/69961?hl=en&ref_topic=9267674 **Step 3:**

https://support.google.com/youtube/answer/1646861?hl=en&ref_topic=9267674

- Upload the videos to your YouTube channel
- Make sure the videos are set to "public" regarding visibility

Disclaimer:

By registering to compete in this event you are agreeing to upload your videos onto YouTube and that you will provide us with the links to your uploaded videos through your entry, so that videos may be viewed by our judges and by members of the public.









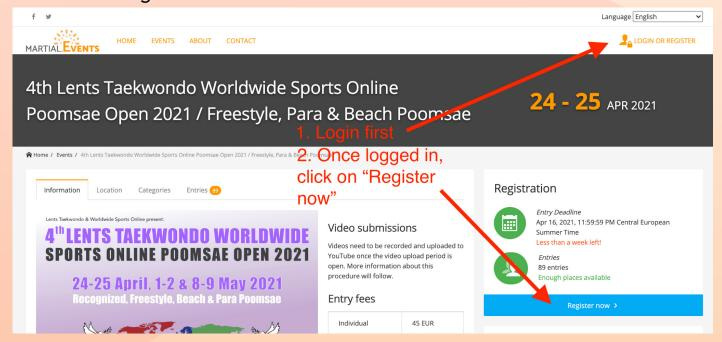




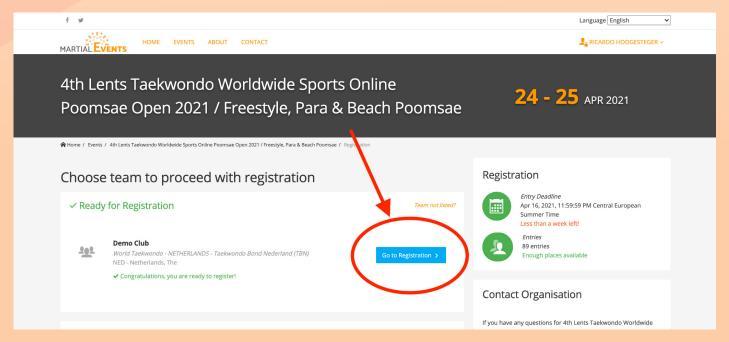
Submit your videos

Step 1) Go to your registration page

- Go to the competition page of the event:
- Freestyle / Para / Beach
- Recognized
- Make sure to log into your account ("Login or Register")
- Click on "Register now"



Click on "Go to Registration" with the club you've made your registration









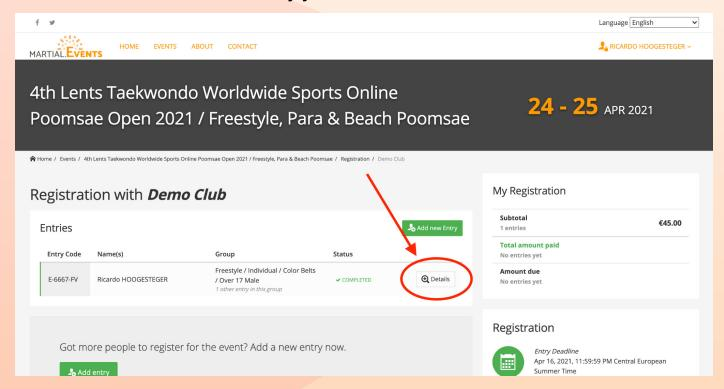




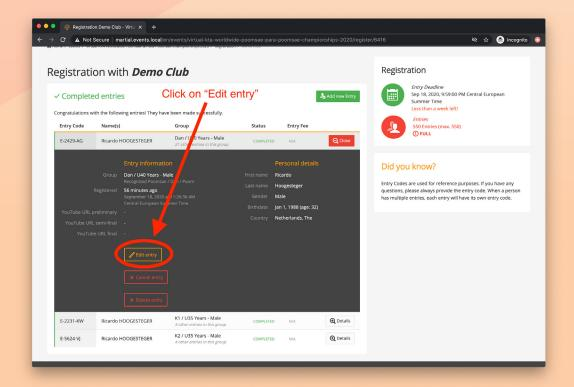


Step 2) Provide YouTube links

Click on "Details" for the entry you wish to add the YouTube links



Click on "Edit entry"







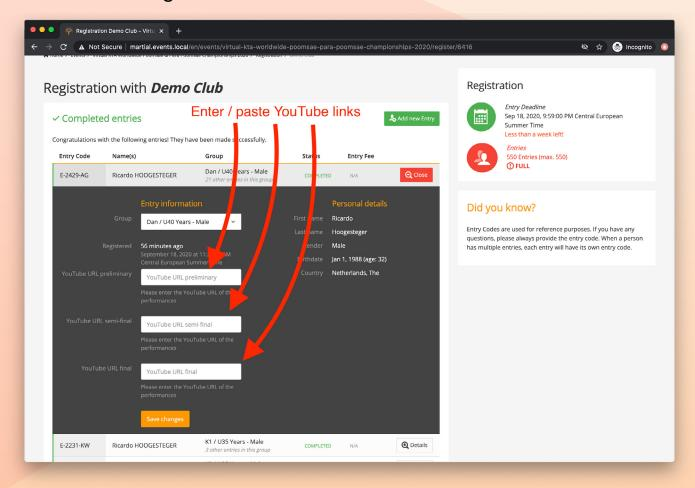








- Paste your YouTube links into the boxes One YouTube link must be submitted for each poomsae (for the 5th Lents Taekwondo Worldwide Sports Online Poomsae Open 2021) YouTube video links look like https://youtu.be/CODE_HERE or https://www.youtube.com/watch?v=CODE_HERE
- Click "Save changes"



Thank you

That's it. Please repeat this for every athlete you registered. If you have any questions,

please find contact information on the event pages: Freestyle / Para / Beach and Recognized On the event page you will also find all related documents, such as the compulsory poomsaes











