Virtual KTA Worldwide Poomsae & Para Poomsae Championships 2020

Instruction for video submission process

This guide will explain how to record your videos and how to submit them for the event through the Martial. Events online registration platform. Deadline for submitting videos is 27 September, 9 pm UK Time (21:00 GMT+1).

Record your videos

- Record two (2) poomsaes within one (1) video each round
- Record videos according to regulations within the <u>information package</u> (special attention to pages 5 8)
- Setup your own YouTube channel
 - Instructions how to create a channel and upload your video:
 - Step 1: https://support.google.com/youtube/answer/161805?hl=en&ref_topic=9267674
 - Step 2: https://support.google.com/youtube/answer/69961?hl=en&ref_topic=9267674
 - Step 3: https://support.google.com/youtube/answer/1646861?hl=en&ref_topic=9267674
- Upload the videos to your YouTube channel

Your uploaded videos on YouTube should contain the following information in the order requested:

- a. Competition round (Preliminary, Semi-Final, Final)
- b. Competitor's First Name and Surname
- c. Category
- d. Sex (M for Male, F for Female)
- e. Nationality in a short format (GBR instead of Great Britain)
- f. Virtual KTA Worldwide Poomsae Championships 2020 (VKWPC20) Example: Semi-Final - Aaron Leith - Dan U30 M - GBR - VKWPC20
- Make sure the videos are set to "public" regarding visibility

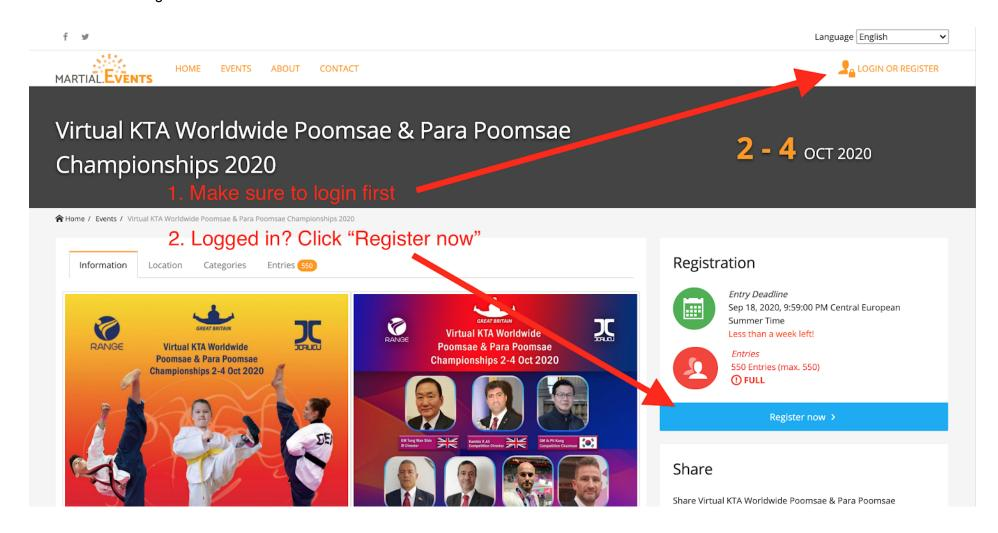
Disclaimer:

By registering to compete in this event you are agreeing to upload your videos onto YouTube and that you will provide us with the links to your uploaded videos through your entry, so that videos may be viewed by our judges and by members of the public.

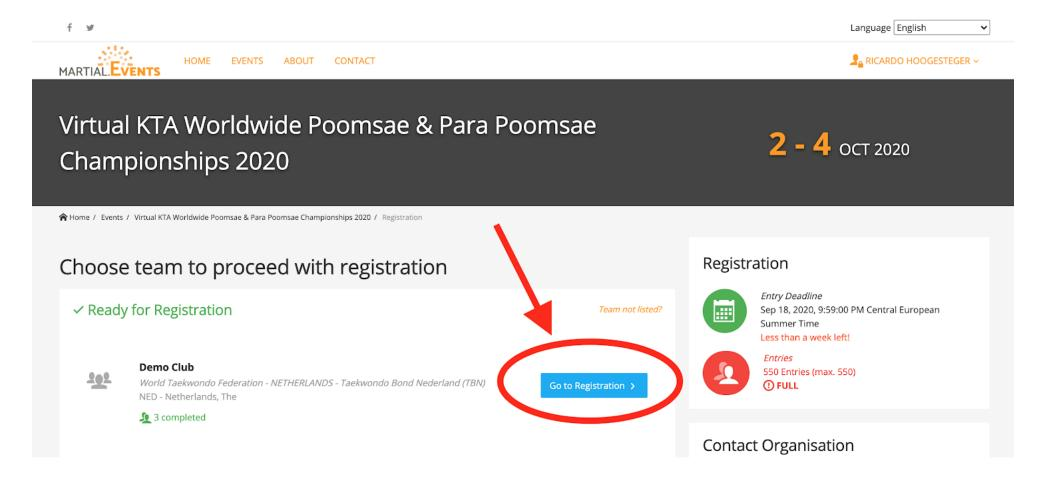
Submit your videos

Step 1) Go to your registration page

- Go to https://www.martial.events/en/events/virtual-kta-worldwide-poomsae-para-poomsae-championships-2020
- Make sure to log into your account
- Click on "Register now"

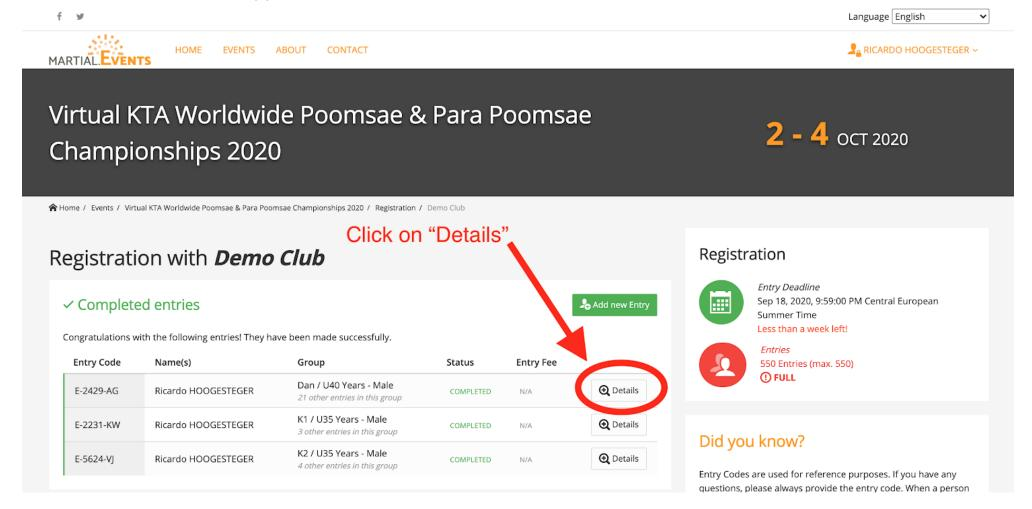


• Click on "Go to Registration" with the club you've made your registration

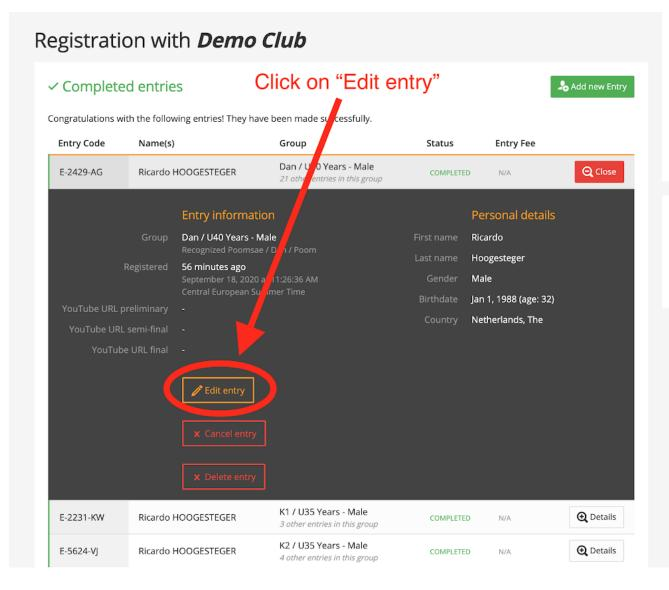


Step 2) Provide YouTube links

• Click on "Details" for the entry you wish to add the YouTube links



• Click on "Edit entry"

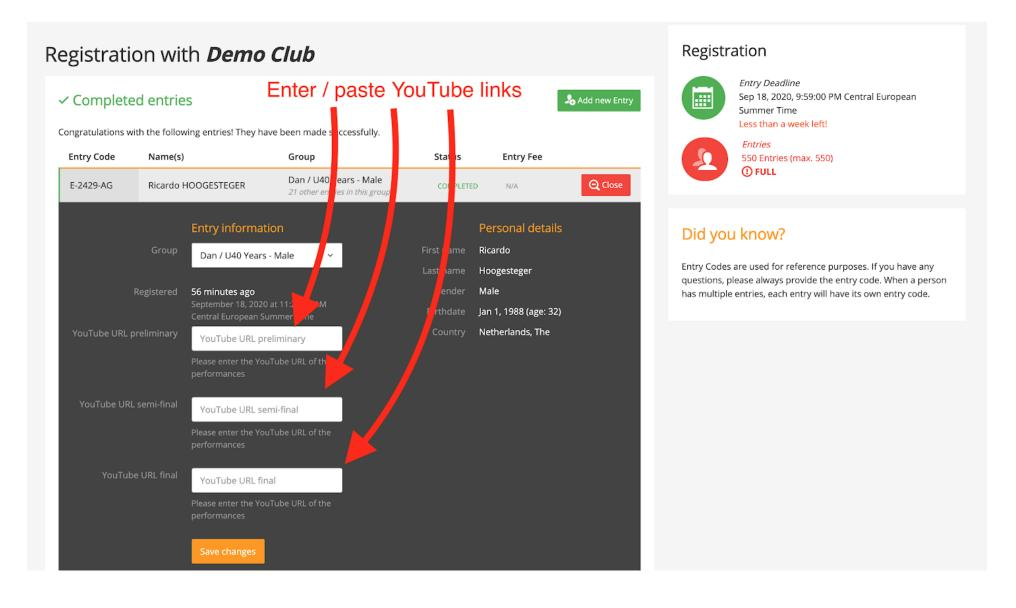




Did you know?

Entry Codes are used for reference purposes. If you have any questions, please always provide the entry code. When a person has multiple entries, each entry will have its own entry code.

- Paste your YouTube links into the boxes
 YouTube video links look like https://youtu.be/CODE_HERE or https://www.youtube.com/watch?v=CODE_HERE
 Depending on the category, you will have to submit a preliminary round video, a semi-final video and/or final video. For example: K2 and K3 will have no field for "Semi-Final", because only the preliminary round and final applies.
- Click "Save changes"



Thank you

That's it. Please repeat this for every athlete you registered.

If you have any questions, please find contact information on the event page: https://www.martial.events/en/events/virtual-kta-worldwide-poomsae-para-poomsae-championships-2020

On the event page you will also find all related documents, such as the compulsory poomsaes (publication on Saturday 19 September)

